### Deutsche Bank Markets Research



Asia China

HY Corporate Credit Real Estate

# China Aoyuan Property Group Ltd

Date 19 March 2018

Karen Kwan, MBA

Research Analyst (+65) 6423 5387 karen.kwan@db.com

## Good 2017 results and continuing on fast-growth path

#### Good 2017 results

Aoyuan reported strong revenue growth (up 62% YoY to RMB19.1bn) and EBITDA growth (up 54% YoY) in 2017, with its total debt/total capital roughly stable HoH at end-2017 despite a very busy year of landbanking, acquiring 58 projects last year. Its GPM decreased by 1ppt YoY to 26.7%, in-line with expectations, while our calculated EBITDA margin was down 0.9ppt YoY to 18.0% in 2017. Aoyuan's Guangdong projects continued to have higher margins than non-Guangdong ones (GPM for Guangdong about 30-35% while that for non-Guangdong projects averaged 20-25%). Its total debt grew by 53% HoH to RMB40.4bn at end-2017, and its balance sheet liquidity stayed good with total cash of RMB26.5bn, exceeding short-term debt of RMB20.5bn. As of end-2017, onshore debt represented 70% of total debt. Onshore corporate bonds represented only 15% of total debt at period-end and Aoyuan's average cost of borrowing dropped from 2016's 8.1% to 2017's 7.2%.

### Fast growth in the next few years

Looking ahead, management guides about 4.5mn sq m of completion GFA in 2018, up vs. 2017's 3.6mn sq m; guidance for new start GFA is about 9mn sq m for 2018, up from last year's 6.7mn sq m. This should propel Aoyuan into a faster EBITDA growth path in 2018 and 2019 than our HY property sector's average. On the landbanking side, 2017 was a busy year for Aoyuan, which acquired a high number of 58 projects with newly added GFA of about 12.9mn sq m. Having said that, the average land cost was low at RMB2,446/sq m, partly thanks to a high portion acquired via M&As rather than via public auctions. With a high total amount of landbanking in 2017, Aoyuan's end-2017 balance sheet was relatively well-managed with its total debt/total capital roughly stable HoH at just under 60% at end-2017 (vs. end-June, 2017's 59%), and its net debt/total equity declining to 51% at end-2017 vs. 63% at end-June, 2017. Unpaid land premium at end-2017 aggregated to RMB6.25bn. Looking ahead for FY2018, Aoyuan is still using M&A as a key source of acquisition. Aoyuan management targets a 60% YoY jump in contract sales in 2018 to RMB73bn. For this year, the company has budgeted RMB30bn for landbanking cash outflow.

### More redevelopment projects in the pipeline

This year, management expects 2-3 urban redevelopment projects (out of its 16 redevelopment projects pipeline) to officially enter its landbanking, possibly the Guangzhou Panyu Nitrogen Fertilizer Plant, Zhuhai Cuiwei Village, a Zhuhai Gongbei project, and/or Zhuhai Pingsha Aoyuan Plaza. Recall that back in 1H17, there were only 10 redevelopments projects in its pipeline. Aoyuan also has exposure Macau property and we expect it to officially enter the Hong Kong residential market this year.

#### Our credit view

Maintain our Buy on CAPG 2020s (ask price: 101.25, YTW: 5.6%, Z+303bp) and 2022s (ask price: 93.25, YTW: 7.2%, Z+438bp). We continue to believe CAPG will benefit from beneficiary policy in the Big Bay Area, of which most of its geographical exposure lies. While we expect Aoyuan to be on a fast-growth path, we believe in management's ability to manage its balance sheet and liquidity. Key downside risks include: 1) slower-than-expected sales growth, 2) adverse macro shocks, and 3) harsher-than-expected policy.



### Key charts

Figure 1: China Aoyuan's financial summary

0			A		
Company	-	E1 44 -	Aoyuan		
Reporting period	FY15	FY16	FY17	1H16	1H17
Reporting currency	RMB mn	RMB mn	RMB mn	RMB mn	RMB mn
Income statement					
Revenue	9,572	11,827	19,115	6,480	8,154
Gross profit	2,646	3,277	5,111	1,622	2,191
EBITDA	1,790	2,237	3,439	1,213	1,536
Gross interest	(1,393)	(1,771)	(2,135)	(853)	(832)
Net income attributable to shareholders	812	881	1,640	567	750
Cash Flows Statement					
FFO (Funds from operations)	228	(93)	n.a.	166	(31)
Changes in working capital	(3,170)	6,092	n.a.	2,145	(3,181)
Cash from operations	(3,023)	5,945	n.a.	2,280	(3,279)
Balance Sheet					
Total cash	9,036	10,956	26,540	10,211	14,814
Restricted cash embedded in total cash	1,267	486	1,771	25	1,080
Properties for sale	31,792	43,487	77,069	38,866	55,265
Total assets	48,827	66,418	125,806	58,527	66,418
Short-term debt	2,570	4,506	20,490	4,111	9,761
Net debt (incl. restricted cash)	7,262	7,424	13,830	8,077	11,512
Total equity	11,576	14,631	27,126	14,433	18,281
Total debt	16,298	18,380	40,370	18,289	26,326
KEY CREDIT METRICS					
Revenue growth	37.2%	23.6%	61.6%	64.6%	25.8%
EBITDA growth	35.3%	25.0%	53.7%	35.6%	26.7%
Gross margin	27.6%	27.7%	26.7%	25.0%	26.9%
EBITDA margin	18.7%	18.9%	18.0%	18.7%	18.8%
EBITDA interest coverage*	1.3x	1.3x	1.6x	1.3x	1.5x
Debt / EBITDA*	9.1x	8.2x	11.7x	8.7x	10.3x
Net debt / EBITDA*	4.1x	3.3x	4.0x	3.8x	4.5x
Total debt / Total capital	58.5%	55.7%	59.8%	55.9%	59.0%
Net debt / Equity (cash incl. restricted cash)	62.7%	50.7%	51.0%	56.0%	63.0%
Unrestricted cash / Short-term debt	302.3%	232.4%	120.9%	247.8%	140.7%
Total cash / Short-term debt	351.5%	243.2%	129.5%	248.4%	151.8%

Note: EBITDA numbers are DB calculated numbers; \*Ratios are calculated based on trailing 12-month EBITDA figures. Source: Company data, Deutsche Bank

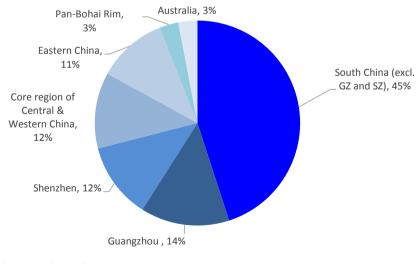


Figure 2: Aoyuan's landbank breakdown as of end-2017\*\*

Location	Total GFA	% of total	Co estimated saleable	% of total of co	
Location	('000 sq m)	70 OI total	resources (RMB mn)	estimated resources	
Guangzhou & Shenzhen	1,890	8%	33,723	12%	
Guangdong (ex-GZ & SZ)	8,924	36%	102,630	36%	
Guangxi	3,117	13%	23,689	8%	
Chongqing	1,042	4%	7,297	3%	
Szechuan	795	3%	8,746	3%	
Hunan	2,073	8%	14,719	5%	
Hubei	333	1%	3,499	1%	
Shaanxi	288	1%	2,650	1%	
Jiangxi	250	1%	1,627	1%	
Guizhou	302	1%	1,208	0%	
Zhejiang	665	3%	7,984	3%	
Jiangsu	1,342	5%	14,762	5%	
Anhui	503	2%	5,528	2%	
Fujian	614	2%	8,283	3%	
Liaoning	1,426	6%	7,845	3%	
Beijing	176	1%	5,100	2%	
Shandong	501	2%	4,505	2%	
Australia	328	1%	13,136	5%	
Canada	290	1%	14,511	5%	
Macau	8	0.03%	899	0.3%	
Total	24,868	100%	282,341	100%	

<sup>\*\*</sup>Excludes 16 redvelopment projects which have not entered Aoyuan's landbank Source: Company data, Deutsche Bank

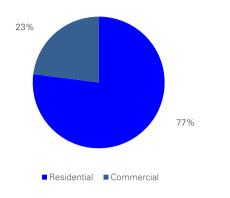
Figure 3: 2017 contract sales amount breakdown by region



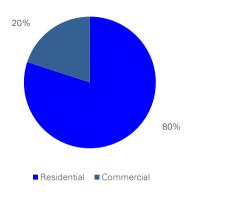
Source: Company data, Deutsche Bank



Figure 4: 2017 contract sales breakdown by type







Source: Company data, Deutsche Bank

Source: Company data, Deutsche Bank

The author of this report wishes to acknowledge the contribution made by Jiawei Xu, an employee of CRISIL, a third-party provider to Deutsche Bank of offshore research support services.



### Appendix 1

### Important Disclosures

\*Other information available upon request

For disclosures pertaining to recommendations or estimates made on a security mentioned in this report, please see the most recently published company report or visit our global disclosure look-up page on our website at <a href="https://research.db.com/Research/Disclosures/CompanySearch">https://research.db.com/Research/Disclosures/CompanySearch</a>

### **Analyst Certification**

The views expressed in this report accurately reflect the personal views of the undersigned lead analyst(s) about the subject issuer and the securities of the issuer. In addition, the undersigned lead analyst(s) has not and will not receive any compensation for providing a specific recommendation or view in this report. Karen Kwan



### Deutsche Bank debt rating key

CreditBuy ("C-B"): The total return of the Reference Credit Instrument (bond or CDS) is expected to outperform the credit spread of bonds / CDS of other issuers operating in similar sectors or rating categories over the next six months.

CreditHold ("C-H"): The credit spread of the Reference Credit Instrument (bond or CDS) is expected to perform in line with the credit spread of bonds / CDS of other issuers operating in similar sectors or rating categories over the next six months.

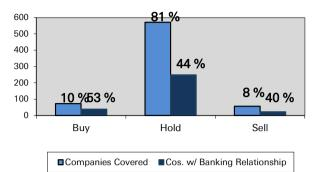
CreditSell ("C-S"): The credit spread of the Reference Credit Instrument (bond or CDS) is expected to underperform the credit spread of bonds / CDS of other issuers operating in similar sectors or rating categories over the next six months.

CreditNoRec ("C-NR"): We have not assigned a recommendation to this issuer. Any references to valuation are based on an issuer's credit rating.

Reference Credit Instrument ("RCI"): The Reference Credit Instrument for each issuer is selected by the analyst as the most appropriate valuation benchmark (whether bonds or Credit Default Swaps) and is detailed in this report. Recommendations on other credit instruments of an issuer may differ from the recommendation on the Reference Credit Instrument based on an assessment of value relative to the Reference Credit Instrument which might take into account other factors such as differing covenant language, coupon steps, liquidity and maturity. The Reference Credit Instrument is subject to change, at the discretion of the analyst.

DB Credit Opinion Definition: The DB Credit Opinion follows the same scale as S & P's credit ratings ranging from AAA for the Highest credit quality to C for the Weakest credit quality. It reflects our opinion on the creditworthiness of a company. We derive our Credit Opinion from fundamental credit analysis of the company, comparable analysis, benchmarking against rating agencies and qualitative judgement.

### Bond rating dispersion and banking relationships



Asia-Pacific Universe

19 March 2018 HY Corporate Credit,Real Estate China Aoyuan Property Group Ltd



### Additional Information

The information and opinions in this report were prepared by Deutsche Bank AG or one of its affiliates (collectively "Deutsche Bank"). Though the information herein is believed to be reliable and has been obtained from public sources believed to be reliable, Deutsche Bank makes no representation as to its accuracy or completeness. Hyperlinks to third-party websites in this report are provided for reader convenience only. Deutsche Bank neither endorses the content nor is responsible for the accuracy or security controls of those websites.

If you use the services of Deutsche Bank in connection with a purchase or sale of a security that is discussed in this report, or is included or discussed in another communication (oral or written) from a Deutsche Bank analyst, Deutsche Bank may act as principal for its own account or as agent for another person.

Deutsche Bank may consider this report in deciding to trade as principal. It may also engage in transactions, for its own account or with customers, in a manner inconsistent with the views taken in this research report. Others within Deutsche Bank, including strategists, sales staff and other analysts, may take views that are inconsistent with those taken in this research report. Deutsche Bank issues a variety of research products, including fundamental analysis, equity-linked analysis, quantitative analysis and trade ideas. Recommendations contained in one type of communication may differ from recommendations contained in others, whether as a result of differing time horizons, methodologies, perspectives or otherwise. Deutsche Bank and/or its affiliates may also be holding debt or equity securities of the issuers it writes on. Analysts are paid in part based on the profitability of Deutsche Bank AG and its affiliates, which includes investment banking, trading and principal trading revenues.

Opinions, estimates and projections constitute the current judgment of the author as of the date of this report. They do not necessarily reflect the opinions of Deutsche Bank and are subject to change without notice. Deutsche Bank provides liquidity for buyers and sellers of securities issued by the companies it covers. Deutsche Bank research analysts sometimes have shorter-term trade ideas that may be inconsistent with Deutsche Bank's existing longer-term ratings. Trade ideas for equities can be found at the SOLAR link at <a href="http://gm.db.com">http://gm.db.com</a>. A SOLAR idea represents a high-conviction belief by an analyst that a stock will outperform or underperform the market and/or a specified sector over a time frame of no less than two weeks and no more than six months. In addition to SOLAR ideas, analysts may occasionally discuss with our clients, and with Deutsche Bank salespersons and traders, trading strategies or ideas that reference catalysts or events that may have a near-term or medium-term impact on the market price of the securities discussed in this report, which impact may be directionally counter to the analysts' current 12-month view of total return or investment return as described herein. Deutsche Bank has no obligation to update, modify or amend this report or to otherwise notify a recipient thereof if an opinion, forecast or estimate changes or becomes inaccurate. Coverage and the frequency of changes in market conditions and in both general and company-specific economic prospects make it difficult to update research at defined intervals. Updates are at the sole discretion of the coverage analyst or of the Research Department Management, and the majority of reports are published at irregular intervals. This report is provided for informational purposes only and does not take into account the particular investment objectives, financial situations, or needs of individual clients. It is not an offer or a solicitation of an offer to buy or sell any financial instruments or to participate in any particular trading strategy. Target prices are inherently imprecise and a product of the analyst's judgment. The financial instruments discussed in this report may not be suitable for all investors, and investors must make their own informed investment decisions. Prices and availability of financial instruments are subject to change without notice, and investment transactions can lead to losses as a result of price fluctuations and other factors. If a financial instrument is denominated in a currency other than an investor's currency, a change in exchange rates may adversely affect the investment. Past performance is not necessarily indicative of future results. Performance calculations exclude transaction costs, unless otherwise indicated. Unless otherwise indicated, prices are current as of the end of the previous trading session and are sourced from local exchanges via Reuters, Bloomberg and other vendors. Data is also sourced from Deutsche Bank, subject companies, and other parties.

The Deutsche Bank Research Department is independent of other business divisions of the Bank. Details regarding organizational arrangements and information barriers we have established to prevent and avoid conflicts of interest with respect to our research are available on our website under Disclaimer, found on the Legal tab.



Macroeconomic fluctuations often account for most of the risks associated with exposures to instruments that promise to pay fixed or variable interest rates. For an investor who is long fixed-rate instruments (thus receiving these cash flows), increases in interest rates naturally lift the discount factors applied to the expected cash flows and thus cause a loss. The longer the maturity of a certain cash flow and the higher the move in the discount factor, the higher will be the loss. Upside surprises in inflation, fiscal funding needs, and FX depreciation rates are among the most common adverse macroeconomic shocks to receivers. But counterparty exposure, issuer creditworthiness, client segmentation, regulation (including changes in assets holding limits for different types of investors), changes in tax policies, currency convertibility (which may constrain currency conversion, repatriation of profits and/or liquidation of positions), and settlement issues related to local clearing houses are also important risk factors. The sensitivity of fixed-income instruments to macroeconomic shocks may be mitigated by indexing the contracted cash flows to inflation, to FX depreciation, or to specified interest rates - these are common in emerging markets. The index fixings may - by construction - lag or mis-measure the actual move in the underlying variables they are intended to track. The choice of the proper fixing (or metric) is particularly important in swaps markets, where floating coupon rates (i.e., coupons indexed to a typically short-dated interest rate reference index) are exchanged for fixed coupons. Funding in a currency that differs from the currency in which coupons are denominated carries FX risk. Options on swaps (swaptions) the risks typical to options in addition the risks related rates movements.

Derivative transactions involve numerous risks including market, counterparty default and illiquidity risk. The appropriateness of these products for use by investors depends on the investors' own circumstances, including their tax position, their regulatory environment and the nature of their other assets and liabilities; as such, investors should take expert legal and financial advice before entering into any transaction similar to or inspired by the contents of this publication. The risk of loss in futures trading and options, foreign or domestic, can be substantial. As a result of the high degree of leverage obtainable in futures and options trading, losses may be incurred that are greater than the amount of funds initially deposited – up to theoretically unlimited losses. Trading in options involves risk and is not suitable for all investors. Prior to buying or selling an option, investors must review the "Characteristics and Risks of Standardized Options", at <a href="http://www.optionsclearing.com/about/publications/character-risks.jsp">http://www.optionsclearing.com/about/publications/character-risks.jsp</a>. If you are unable to access the website, please contact your Deutsche Bank representative for a copy of this important document.

Participants in foreign exchange transactions may incur risks arising from several factors, including: (i) exchange rates can be volatile and are subject to large fluctuations; (ii) the value of currencies may be affected by numerous market factors, including world and national economic, political and regulatory events, events in equity and debt markets and changes in interest rates; and (iii) currencies may be subject to devaluation or government-imposed exchange controls, which could affect the value of the currency. Investors in securities such as ADRs, whose values are affected by the currency of an underlying security, effectively assume currency risk.

Deutsche Bank is not acting as a financial adviser, consultant or fiduciary to you or any of your agents with respect to any information provided in this report. Deutsche Bank does not provide investment, legal, tax or accounting advice, and is not acting as an impartial adviser. Information contained herein is being provided on the basis that the recipient will make an independent assessment of the merits of any investment decision, and is not meant for retirement accounts or for any specific person or account type. The information we provide is directed only to persons we believe to be financially sophisticated, who are capable of evaluating investment risks independently, both in general and with regard to particular transactions and investment strategies, and who understand that Deutsche Bank has financial interests in the offering of its products and services. If this is not the case, or if you or your agent are an IRA or other retail investor receiving this directly from us, we ask that you inform us immediately.

Unless governing law provides otherwise, all transactions should be executed through the Deutsche Bank entity in the investor's home jurisdiction. Aside from within this report, important risk and conflict disclosures can also be found at <a href="https://gm.db.com">https://gm.db.com</a> on each company's research page and under the "Disclosures Lookup" and "Legal" tabs. Investors are strongly encouraged to review this information before investing.

**United States**: Approved and/or distributed by Deutsche Bank Securities Incorporated, a member of FINRA, NFA and SIPC. Analysts located outside of the United States are employed by non-US affiliates that are not subject to FINRA regulations, including those regarding contacts with issuer companies.

**Germany**: Approved and/or distributed by Deutsche Bank AG, a joint stock corporation with limited liability incorporated in the Federal Republic of Germany with its principal office in Frankfurt am Main. Deutsche Bank AG is authorized under



German Banking Law and is subject to supervision by the European Central Bank and by BaFin, Germany's Federal Financial Supervisory Authority.

**United Kingdom**: Approved and/or distributed by Deutsche Bank AG acting through its London Branch at Winchester House, 1 Great Winchester Street, London EC2N 2DB. Deutsche Bank AG in the United Kingdom is authorised by the Prudential Regulation Authority and is subject to limited regulation by the Prudential Regulation Authority and Financial Conduct Authority. Details about the extent of our authorisation and regulation are available on request.

Hong Kong: Distributed by Deutsche Bank AG, Hong Kong Branch or Deutsche Securities Asia Limited (save that any research relating to futures contracts within the meaning of the Hong Kong Securities and Futures Ordinance Cap. 571 shall be distributed solely by Deutsche Securities Asia Limited). The provisions set out above in the "Additional Information" section shall apply to the fullest extent permissible by local laws and regulations, including without limitation the Code of Conduct for Persons Licensed or Registered with the Securities and Futures Commission.

India: Prepared by Deutsche Equities India Private Limited (DEIPL) having CIN: U65990MH2002PTC137431 and registered office at 14th Floor, The Capital, C-70, G Block, Bandra Kurla Complex Mumbai (India) 400051. Tel: + 91 22 7180 4444. It is registered by the Securities and Exchange Board of India (SEBI) as a Stock broker bearing registration nos.: NSE (Capital Market Segment) - INB231196834, NSE (F&O Segment) INF231196834, NSE (Currency Derivatives Segment) INE231196834, BSE (Capital Market Segment) INB011196830; Merchant Banker bearing SEBI Registration no.: INM000010833 and Research Analyst bearing SEBI Registration no.: INH000001741. DEIPL may have received administrative warnings from the SEBI for breaches of Indian regulations. The transmission of research through DEIPL is Deutsche Bank's determination and will not make a recipient a client of DEIPL. Deutsche Bank and/or its affiliate(s) may have debt holdings or positions in the subject company. With regard to information on associates, please refer to the "Shareholdings" section in the Annual Report at: https://www.db.com/ir/en/annual-reports.htm.

Japan: Approved and/or distributed by Deutsche Securities Inc.(DSI). Registration number - Registered as a financial instruments dealer by the Head of the Kanto Local Finance Bureau (Kinsho) No. 117. Member of associations: JSDA, Type II Financial Instruments Firms Association and The Financial Futures Association of Japan. Commissions and risks involved in stock transactions - for stock transactions, we charge stock commissions and consumption tax by multiplying the transaction amount by the commission rate agreed with each customer. Stock transactions can lead to losses as a result of share price fluctuations and other factors. Transactions in foreign stocks can lead to additional losses stemming from foreign exchange fluctuations. We may also charge commissions and fees for certain categories of investment advice, products and services. Recommended investment strategies, products and services carry the risk of losses to principal and other losses as a result of changes in market and/or economic trends, and/or fluctuations in market value. Before deciding on the purchase of financial products and/or services, customers should carefully read the relevant disclosures, prospectuses and other documentation. "Moody's", "Standard & Poor's", and "Fitch" mentioned in this report are not registered credit rating agencies in Japan unless Japan or "Nippon" is specifically designated in the name of the entity. Reports on Japanese listed companies not written by analysts of DSI are written by Deutsche Bank Group's analysts with the coverage companies specified by DSI. Some of the foreign securities stated on this report are not disclosed according to the Financial Instruments and Exchange Law of Japan. Target prices set by Deutsche Bank's equity analysts based on а 12-month forecast period.. are

Korea: Distributed by Deutsche Securities Korea Co.

**South Africa**: Deutsche Bank AG Johannesburg is incorporated in the Federal Republic of Germany (Branch Register Number in South Africa: 1998/003298/10).

Singapore: This report is issued by Deutsche Bank AG, Singapore Branch or Deutsche Securities Asia Limited, Singapore Branch (One Raffles Quay #18-00 South Tower Singapore 048583, +65 6423 8001), which may be contacted in respect of any matters arising from, or in connection with, this report. Where this report is issued or promulgated by Deutsche Bank in Singapore to a person who is not an accredited investor, expert investor or institutional investor (as defined in the applicable Singapore laws and regulations), they accept legal responsibility to such person for its contents.

Taiwan: Information on securities/investments that trade in Taiwan is for your reference only. Readers should independently evaluate investment risks and are solely responsible for their investment decisions. Deutsche Bank

19 March 2018 HY Corporate Credit,Real Estate China Aoyuan Property Group Ltd



research may not be distributed to the Taiwan public media or quoted or used by the Taiwan public media without written consent. Information on securities/instruments that do not trade in Taiwan is for informational purposes only and is not to be construed as a recommendation to trade in such securities/instruments. Deutsche Securities Asia Limited, Taipei Branch may not execute transactions for clients in these securities/instruments.

Qatar: Deutsche Bank AG in the Qatar Financial Centre (registered no. 00032) is regulated by the Qatar Financial Centre Regulatory Authority. Deutsche Bank AG - QFC Branch may undertake only the financial services activities that fall within the scope of its existing QFCRA license. Its principal place of business in the QFC: Qatar Financial Centre, Tower, West Bay, Level 5, PO Box 14928, Doha, Qatar. This information has been distributed by Deutsche Bank AG. Related financial products or services are only available only to Business Customers, as defined by the Qatar Financial Centre Regulatory

Authority.

Russia: The information, interpretation and opinions submitted herein are not in the context of, and do not constitute, any appraisal or evaluation activity requiring a license in the Russian Federation.

Kingdom of Saudi Arabia: Deutsche Securities Saudi Arabia LLC Company (registered no. 07073-37) is regulated by the Capital Market Authority. Deutsche Securities Saudi Arabia may undertake only the financial services activities that fall within the scope of its existing CMA license. Its principal place of business in Saudi Arabia: King Fahad Road, Al Olaya District, P.O. Box 301809, Faisaliah Tower - 17th Floor, 11372 Riyadh, Saudi Arabia.

**United Arab Emirates**: Deutsche Bank AG in the Dubai International Financial Centre (registered no. 00045) is regulated by the Dubai Financial Services Authority. Deutsche Bank AG - DIFC Branch may undertake only the financial services activities that fall within the scope of its existing DFSA license. Its principal place of business in the DIFC: Dubai International Financial Centre, The Gate Village, Building 5, PO Box 504902, Dubai, U.A.E. This information has been distributed by Deutsche Bank AG. Related financial products or services are available only to Professional Clients, as defined by the Dubai Financial Services Authority.

Australia and New Zealand: This research is intended only for "wholesale clients" within the meaning of the Australian Corporations Act and New Zealand Financial Advisors Act, respectively. Please refer to Australia-specific research disclosures and related information at <a href="https://australia.db.com/australia/content/research-information.html">https://australia.db.com/australia/content/research-information.html</a> Where research refers to any particular financial product recipients of the research should consider any product disclosure statement, prospectus or other applicable disclosure document before making any decision about whether to acquire the

Additional information relative to securities, other financial products or issuers discussed in this report is available upon request. This report may not be reproduced, distributed or published without Deutsche Bank's prior written consent.

Copyright © 2018 Deutsche Bank AG



### David Folkerts-Landau

Group Chief Economist and Global Head of Research

Raj Hindocha Global Chief Operating Officer Research

Michael Spencer Head of APAC Research Global Head of Economics

Steve Pollard Head of Americas Research Global Head of Equity Research

Anthony Klarman Global Head of Debt Research

Paul Reynolds Head of EMEA **Equity Research** 

Dave Clark Head of APAC **Equity Research** 

Pam Finelli Global Head of **Equity Derivatives Research** 

Andreas Neubauer Head of Research - Germany

Spyros Mesomeris Global Head of Quantitative and QIS Research

### **International Production Locations**

Deutsche Bank AG Deutsche Bank Place

Level 16 Corner of Hunter & Phillip Streets Sydney, NSW 2000 Australia

Tel: (61) 2 8258 1234

Deutsche Bank AG Mainzer Landstrasse 11-17 60329 Frankfurt am Main Germany

Tel: (49) 69 910 00

Deutsche Bank AG Filiale Hongkong International Commerce Centre, 1 Austin Road West, Kowloon,

Hong Kong Tel: (852) 2203 8888 Deutsche Securities Inc. 2-11-1 Nagatacho Sanno Park Tower Chiyoda-ku, Tokyo 100-6171

Japan Tel: (81) 3 5156 6770

Deutsche Bank AG London

1 Great Winchester Street London EC2N 2EQ United Kingdom Tel: (44) 20 7545 8000

Deutsche Bank Securities Inc.

60 Wall Street New York, NY 10005 United States of America Tel: (1) 212 250 2500